

VINELAND – 94 W. FOREST GROVE RD 856-691-9659 PLEASANTVILLE – 244 N. NEW RD 609-641-5952 MAPLE SHADE – 496 E. ROUTE 38 856-778-4440

Made in America Summer Sale



LOOK FOR THE LOGO

SPECIALS RUN MARCH 1ST, 2012 - AUGUST 31ST, 2012

** SUBJECT TO CHANGE**

Hupertherm The Worlds Most Advanced Plasma cutters



POWERMAX 30 3/8" RATED CUT@ 15 IPM 115/230V DUAL VOLTAGE W/ BOOST CONDITIONER TO CORRECT LOW LINE VOLTAGE 15' TORCH, DELUXE PKG MODEL



POWERMAX 45 3/4" RATED CUT @ 10 IPM 208/230 VOLTAGE, W/ BOOST CONDITIONER TO CORRECT LOW LINE VOLTAGE 20' T45 TORCH



POWERMAX 65 1 " RATED CUT @ 13 IPM 200-600 AUTO VOLTAGE SINGLE OR THREE PHASE W/ BOOST CONDITIONER NEW DURAMAX H65 25' TORCH



POWERMAX 85 1-1/4" RATED CUT @ 14 IPM 200-600 AUTO VOLTAGE SINGLE OR THREE PHASE W/ BOOST CONDITIONER NEW DURAMAX H85 25' TORCH

GUARANTEED LOW PRICES ON ALL HYPERTHERM MACHINES !!





SPECTRUM 625 X-TREME 5/8" RATED CUT @ 13 IPM 120/240 VOLT, <u>NEW XT40</u> 12' TORCH

907531 \$**1595** OR WITH 20' XT40 TORCH # 907531001 \$**1699**



SPECTRUM 375 X-TREME 3/8" RATED CUT@ 14 IPM 115/230V DUAL VOLTAGE <u>NEW XT30</u> 12' TORCH

907529 \$**1285**

0

Air Plasma

Cuttina

SPECTRUM 875 7/8" RATED CUT @ 10 IPM 208/230 VOLTAGE SINGLE PHASE ONLY 20' TORCH

#907390011 \$**2115**





SPECTRUM 875 AUTO-LINE 7/8" RATED CUT @ 10 IPM 208-575 AUTO-LINE VOLTAGE SINGLE OR THREE PHASE

907396 \$**2359**

WWW.SJWELDING.COM





MILLER ENGINE DRIVEN WELDER-GENERATORS



SEE THE NEW AND IMPROVED BOBCATS



BOBCAT 225 11,000 WATTS PEAK POWER KOHLER CH23 GAS ENGINE 225 AMP AC/210 AMP DC WELDS

907498001 \$**3299**

The most popular welder/generator in the industry is getting better. Building on its exceptional value, the redesigned Bobcats are:

- Quieter to operate
- Smaller and lighter
- More fuel efficient with EFI
- Easier to maintain

BOBCAT 250

11,000 WATTS PEAK POWER KOHLER CH23 GAS ENGINE 250 AMP AC/275 AMP DC WELDS TRI-COR TECHNOLOGY

907500001 \$**3699**

TRAILBLAZER 302 DIESEL

11,000 WATTS PEAK POWER

KUBOTA D722 DIESEL ENGINE

225 AMP AC/300 AMP DC WELDS

EXCELLENT MIG/FCAW

PERFORMANCE, LIFT ARC TIG

907548001 \$**8550**



BOBCAT 250 DIESEL 11,000 WATTS PEAK POWER KUBOTA D722 DIESEL ENGINE EPA TIER 4 COMPLIANT 250 AMP AC/275 DC WELDS TRI-COR TECHNOLOGY

#907547001 \$**7999**



TRAILBLAZER 302 AIRPAK

13,000 WATTS PEAK POWER KOHLER CH750 GAS ENGINE BUILT-IN 26 CFM COMPRESSOR BUILT-IN BATTERY CHARGING

907549001 \$**9999**



WILDCAT 200 6500 WATTS PEAK POWER SUBARU EX40 GAS ENGINE 200 AMP DC WELDER

907403 \$**2825**



TRAILBLAZER 275 DC 11,000 WATTS PEAK POWER KOHLER CH23 GAS ENGINE 275 AMP DC ONLY WELDER

907214 \$**4199**

Electronic Fuel Injection

SAVE UP TO \$1,000 PER YEAR!

TRAILBLAZER 302

11,000 WATTS PEAK POWER

KOHLER CH23 GAS ENGINE

225 AMP AC/300 AMP DC WELDS

EXCELLENT MIG/FCAW

PERFORMANCE, LIFT ARC TIG

907216 \$**4379**

Here's how Bobcat[®] and Trailblazer[®] welder/generators with optional EFI engines can save you money, help the planet and improve job site performance.

SAVE UP TO \$ 1000/YEAR!! 27% BETTER FUEL ECONOMY AND RUN TIMES 33% LOWER EMISSIONS, NO CHOKE, EASY STARTS IN ALL CONDITIONS EASILY PAYS FOR ITSELF!! ELECTRONIC FUEL INJECTION NOW AVAILABLE IN THE FOLLOWING MODELS: # 907502 BOBCAT 250 W/EFI \$4199 # 907451 BOBCAT 275 DC W/EFI \$4699 # 907452 TRAILBLAZER 302 W/EFI \$4899





Miller MILLERMATIC SERIES MIG WELDERS & SPOOLMATE SPOOLGUNS



MADE IN USA



SPOOLMATE 100 EASILY CONNECTS TO MILLERMATIC 140, 180, 211, AND PASSPORT PLUS FOR ALUMINUM WELDING

300371 \$**225**



MILLERMATIC 211 W/AUTOSET WELDS UP TO 3/8" STEEL, 3/8" ALUMINUM WITH **OPTIONAL SPOOLMATE 100** 115/230 DUAL VOLTAGE

907422 \$**1019**



MILLERMATIC 180 W/AUTOSET WELDS UP TO 5/16" STEEL, 1/4 " ALUMINUM WITH **OPTIONAL SPOOLMATE 100**

907312 \$**819**

MILLERMATIC 252

WELDS UP TO 1/2" STEEL,

1/2" ALUMINUM WITH

OPTIONAL SPOOLMATIC 30A

907321 \$2149

PACKAGE W/ SPOOLMATIC 30A

951066 \$**3399**

SUITCASE 12RC

FOR USE WITH CV POWER

SOURCES, INCLUDES

BERNARD Q300 GUN

951188 \$**1655**



MILLERMATIC 140 W/AUTOSET WELDS UP TO 3/16" STEEL, **14 GAUGE ALUMINUM WITH OPTIONAL SPOOLMATE 100**

907335 \$679



MILLERMATIC 212 W/AUTOSET WELDS UP TO 3/8" STEEL, 3/8" ALUMINUM WITH **OPTIONAL SPOOLMATE 200**

907405 \$1679 PACKAGE W/SPOOLMATE 200

951177 \$**2499**



SPOOLMATIC 30A EXTEND YOUR MILLERMATIC WORK AREA UP TO 40 FT. WORKS W/212,252,350

130831 \$**999**



SPOOLMATE 200 EASILY CONNECTS TO MILLERMATIC 211, 212, 252 FOR ALUMINUM WELDING

300497 \$650



MILLERMATIC 350/350P WELDS UP TO 1/2" STEEL, **OPTIONAL SPOOLMATIC 30A**





1/2" ALUMINUM WITH

OR ALUMA-PRO SYSTEM

907300 \$4050

MILLERMATIC REACH **EXTEND YOUR MILLERMATIC** WORK AREA UP TO 40 FT. WORKS W/212,252,350

907438 \$1025



SUITCASE 12VS FOR USE WITH CC/CV POWER SOURCES, INCLUDES **BERNARD Q300 GUN**

951184 \$**1855**



MILLER TIG WELDERS

DIVERSION 165 TIG

TIG UP TO 3/16" ALUMINUM

165 AMP AC/DC TIG HF START

230V PLUG, BUILT-IN FINGERTIP

CONTROL

907005 \$**1399**



DIVERSION 180 TIG TIG UP TO 3/16" ALUMINUM 180AMP AC/DC TIG HF START 115V/230V DUAL VOLTAGE BUILT-IN FINGERTIP CONTROL

907460 \$**1779**



TIG Welding Power Source

MAXSTAR 150STH TIG 150 AMP <u>DC ONLY</u> TIG LIFT ARC 115V/230V W/ HF PULSING FINGERTIP CONTROL & X-CASE

907136017 \$**1899**



MAXSTAR 150STL TIG 150 AMP <u>DC ONLY</u> TIG LIFT ARC 115V/230V DUAL VOLTAGE FINGERTIP CONTROL & X-CASE

907135017 \$**1550**



DYNASTY 200SD & 200DX



DYNASTY 280 & 280DX

DYNASTY SERIES AC/DC TIG WELDERS

MODEL /DESCRIPTION	PART NUMBER	SALE PRICE
DYNASTY 200 SD MACHINE ONLY	907099	\$2950
DYNASY 200 DX MACHINE ONLY	907099011	\$3150
DYNASTY 200 DX COMPLETE PKG*	951397	\$5225
W/WIRELESS FOOT CONTROL		
DYNASTY 280 MACHINE ONLY	907537	CALL
DYNASTY 280 COMPLETE PKG*	951467	CALL
W/WIRELESS FOOT CONTROL		
DYNASTY 280 DX MACHINE ONLY	907514	CALL
DYNASTY 280 DX COMPLETE PKG*	951469	CALL
W/WIRELESS FOOT CONTROL		
DYNASTY 350 MACHINE ONLY	907204	\$6099
DYNASTY 350 COMPLETE PKG*	951402	\$8699
W/WIRELESS FOOT CONTROL		

*INCLUDES CART, COOLER, REMOTE, TORCH KIT, COOLANT, FLOWMETER



GO WIRELESS! # 300429 WIRELESS FOOT PEDAL \$**649**



*COMPLETE PACKAGE

DYNASTY 350









POWER WAVE® C300 ADVANCED PROCESS WELDER MULTI-PURPOSE EDUCATIONAL READY-PAK®

K2774-4

Top Features

- PowerConnect[™] Technology (Patent-Pending) -Automatically adjusts to input power from 200-600V, 50 or 60 Hz, single phase or three phase.
- Tribrid[™] Power Module Exceptional welding performance with higher power factor and efficiency.
- Production Monitoring[™] 2 Track equipment usage, store weld data, and configure fault limits to aid in production analysis and process improvements.
- Integrated TIG Torch and Spool Gun Solenoid Makes for fast changeovers to TIG welding or spool gun operation.
- Compact and Durable Case IP23 rated to withstand harsh environments.
 - Input Power 208/230/400/460/575/1/50 208/230/400/460/575/3/50/60

Processes

Stick, DC TIG, Pulsed DC TIG, MIG, Pulsed MIG, Flux-Cored

PRECISION TIG® 225 TIG WELDER READY-PAK W/CART K2535-2

5-230 AMPS- WIDEST RANGE IN CLASS, PATENTED MICRO-START TECHNOLOGY, TIG PULSER AND AC AUTO-BALANCE FOR OUTSTANDING ALUMINUM PERFORMANCE



\$**2449**

PRECISION TIG® 375 TIG WELDER READY-PAK K2624-1

- Patented Micro-Start[™] II Technology - Delivers extremely stable low amperage starting, welding and cratering for both AC and DC welding.
- Widest welding range in its class - 2-420 amps for both AC and DC.
- Advanced Control Panel TIG pulser allows you to control heat input for any weld.

\$**6499**





INVERTEC® V205-T AC/DC TIG WELDER ONE-PAK K2350-2

AC/DC TIG WELDING WITH ADVANCED INVERTER TECHNOLOGY 200 AMP @ 40% DUTY CYCLE, BEST IN CLASS 11 VARIABLE TIG CONTROLS WITH EASY TO READ LED DISPLAY



\$**3869**

INVERTEC® V311-T AC/DC TIG WELDER ONE-PAK® K2916-1

Includes: _K2915-1 Invertec® V311-T AC/DC _K2630-1 Cool Arc® 35 Water Cooler _K2694-1 Inverter Cart _K2267-1 TIG Mate™ 20 Torch Kit _K870 Foot Amptrol® _K918-1 Cable Cover 210 AMPS @100% DUTY CYCLE, 20% LESS POWER CONSUMPTION THAN OTHER TIG UNIT





MADE IN USA



ER70S-6 WELDING WIRE MADE IN THE U.S.A. BY

AWS SFA5.18; ER70S-6 ALL POSITION MIG WIRE <u>Classifications/Approvals</u> Certified by CWB to CSA W48 AWS/ASME SFA5.18; ER70S-6 CAN/CSA-ISO 14341, B-G 49A 3CG6 (ER49S-6) ESAB MIG-6 is used for welding carbon sheet steel and plate of various thicknesses. Typical applications include automotive, heavy equipment, ship building, structural pipe, and HVAC duct work.

AVAILABLE IN 2, 11, 33 LB SPOOLS

10% OFF ALL SIZES SPOOLS & DIAMETERS







* NEW ** <u>MIGMASTER</u> SERIES WELDERS, THE <u>MOST POWERFUL</u> IN THEIR CLASS



COPPER WELDING CABLE

PLENTY OF STOCK IN ALL SIZES AVAILABLE IN MANY COLORS

CUT & ASSEMBLED WHILE YOU WAIT.

CALL US TODAY FOR PRICING !

MADE IN USA

MIGMASTER 215 PRO

WELDS UP TO 1/2" STEEL 160 AMPS @ 60% DUTY CYCLE, 250 AMPS @ 20% 208/230 SINGLE PHASE CREEP START, BURNBACK TIMER, SPOT WELD TIMER

0558101322 \$**1459**

MIGMASTER 280 PRO

WELDS UP TO 1/2" STEEL <u>250 AMPS @ 60% DUTY CYCLE, 300 AMPS @ 40%</u> 208/230 SINGLE PHASE CREEP START, BURNBACK TIMER, SPOT WELD TIMER

#0558101324 \$**1949**

MT-250SG SPOOLGUN

EASY DIRECT PLUG IN FOR ALUMINUM WELDING

36779 \$**650**

8/3 EXTENSION CORDS







RE & CABLE









CK 18



WELDCRAFT 18

OVER 4 TIMES LARGER WATER AREA FOR MAXIMUM COOLING COOLER RUNNING TORCHES = LONGER CONSUMABLE LIFE

INCREASED COOLING CAPACITY!!

- <u># 9-25R</u> 25' 125 AMP AIR-COOLED TIG TORCH \$75
- # 17FV-25R 25' 150 AMP AIR-COOLED TORCH \$130
- W/ FLEX HEAD & VALVE # 18-25 25' 350 AMP WATER-COOLED TORCH \$**145**
- <u># 18-25</u> 25' 350 AMP WATER-COOLED TORCH \$2
- #20-25 25' 300 AMP WATER COOLED TORCH \$135
- <u># 20-25R</u> 25' 300 AMP WATER COOLED TORCH **\$170** W/ SUPERFLEX HOSES

CONNECTORS

s249

\$**9** EA



#MHT250 \$28

#MHT300 \$32





POWERPOINT TUNGSTEN GRINDER

- Double Sided Diamond Wheel
 120 Volt AC Motor with Variable
- Speed
- (1/16", 3/32", and 1/8")

\$625 TURBO SHARP V TUNGSTEN GRINDER 3 POSITION ADJUSTMENT TRIPLES WHEEL LIFE .040, 1/16, 3/32, 1/8

RLOWIDE

LENCU

LRO-50 50 LB ELECTRODE ROD OVEN

\$**210**





ArcStation[™] Workstations The Only Workbench Designed for Welders

The new Miller ArcStation is the first-ever, all-in-one workstation designed for welding and metalworking. It's versatile. It's affordable. And it comes in two convenient table sizes: Approximately 30 in x 30 in or 30 in x 60 in to meet your space requirements. You can also customize your workbench with a wide range of handy accessories. Whether for the home shop or the fab shop, ArcStation's the answer you've been looking for.







CUSTOMIZED TABLE BELOW \$1499

INCLUDES #'S 951170, 300610, 300611, 300612, 300613, 300614, 300679, 300680, 300686, 300850





WMPP2210C MIG PLIERS \$12

WMS230C WELDERS PENCIL W/ 4 REFILL \$12

1013C 10-WAY TANK WRENCH \$8

FOLD-A-JACK



VICTOR, HARRIS, ESAB REPLACEMENT CUTTING TIPS



HEAVY DUTY PIPE JACKS



2,500 LB CAPACITY ST-801 - \$65 ST-802 - \$95 ST-881 - \$79 ST-882 - \$99









226 CFM HIGH VOLUME CAPACITY EXTRACTION LIGHTWEIGHT PORTABLE UNIT FOR BENCHTOP & FIELDWORK INCLUDES 10' EXTRACTION ARM, HEPA FILTER FOR HEXAVALENT CHROMIUM COVERAGE

#73-200м \$**1099**

MINIFLEX

2 SETTINGS: 94 OR 135 CFM,

AUTOMATIC START/STOP

SENSOR, LOW NOISE 70dB,

FOUR-STAGE FILTRATION

SYSTEM FOR HIGHER

EFFICIENCY.

\$1399

· Ace

Made in America Summer Sale

1200 CFM HIGH VOLUME EXTRACTION, DESIGNED FOR SHOP FLOOR WITH MOBILILITY TO MOVE STATIONS. INCLUDES 10' EXTRACTION ARM. HEAVY DUTY STEEL CONSTRUCTION WITH LOCKING CASTERS, BUILT IN AC OUTLET FOR POWER TOOLS

#73-601 \$**3399**

MOBIFLEX 200-M HIGH POWER 735 CFM, LOW NOISE 69dB, FILTER STATUS INDICATOR K1653-2 200-M BASE UNIT

\$**2919** <u>K2633-1</u> 10' EXTACTION ARM \$**899**



MILLER PAPR W/ ELITE

AUTO-DARKENING LENS

Lightweight design, innovative shoulder straps and dual air speeds provide protection and maximum comfort.

235671 **\$1059**

SPEEDGLAS ADFLO 9100-AIR PAPR SYSTEMS

Standard High Efficiency (HE) particulate filter protects against General Dust, Hexavalent ChromiuM, Steel/Manganese Alloys, Stainless Steel, Aluminum, Glavanized Steel, Cadmium, Lead

W/ 9100X LENS# 25-1101-20SW \$1329 W/ 9100XX LENS# 25-1101-30SW \$1379





LINCOLN

FILTAIR 130 132 CFM, WITH HIGHEST PERFORMING FILTER IN THE INDUSTRY, ADJUSTABLE AIR FLOW CONTROL, HEAVY DUTY STEEL CONSTRUCTION

300595 \$**1550**







951144 W/ 10' ARM \$4550 Miller



FILTAIR MXW-D POWERFUL 735 CFM W/ NANOFIBER TECHNOLOGY

DESIGNED SPECIFICALLY FOR

WELDING, HEAVY DUTY STEEL

CONSTRUCTION



9100XX

\$**389**



9100 SERIES WELDING HELMETS LARGE VIEWING AREAS: (XX - 12.11 sq in) (X - 9.12 sq in)

GRIND SH. 3/GAS SH. 5/ PLASMA SH. 8/ WELD SH. 9-13

INCLUDES: HELMET BAG, DECALS, EXTRA HEADBAND, **5 OUTSIDE LENS, 3 INSIDE LENS, AND** OPERATIONAL DVD



BLACK

07-0012-31BL





ACES HIGH 07-0012-31AH





DIGITAL



06-0100-30SW

PATRIOTIC 07-0012-31 AP



TROJAN WARRIOR 07-0012-31TW





Miller



07-0012-31RD **RAZOR DRAGON**



07-0012-31BY BONEYARD

07-0012-31IH ICE HOT

\$**315**

158 Series









DIGITAL CAMO



VINTAGE USA







STARS & STRIPES INFERNO



MILLERMATIC II





JOKER

LUCKY'S

FREE 2ND DAY AIR SHIPPING TO YOUR DOOR **ON ANY NON-STOCK MILLER HELMETS**



\$**215**

BLUE RAGE

CAMOUFLAGE

WWW.SJWELDING.COM



9100X



100 SERIES WELDING HELMETS











XTERMINATOR





BLACK s159 W/GRAPHICS

\$**192**





Miller Titanium Series Welding Helmets

Innovative aluminum heat shield protects the analog lens in high amperage applications Silver shell reflects heat to keep helmet and user cool



#BXTN9C KHAKI F/R COTTON

BXRB9C BLUE F/R COTTON



750

Made in America Summer Sale

SELECT COWHIDE \$9

35

1018

1000

BM88

COTTON LINED COWHIDE \$7 \$60/DOZEN

STICK WELDING GLOVES





TIG WELDING GLOVES

44

MIG WELDING GLOVES





875





PREMIUM ELKSKIN \$20



TILLMAN



TOP GRAIN COWHIDE \$16









BLACK GRAIN KIDSKIN \$18

2097 2/PK





24C







PREMIUM GRAIN PIGSKIN \$16





\$16/BOX



SOFT DEERSKIN \$15

PREMIUM DEERSKIN \$11

8214 10/BOX

\$65/BOX











\$**12**







Surface Technologies

GRIND, SAND, BUFF, AND POLISH WITH ONE TOOL

LIGHT AND EASY TO CONTROL

Sleek, slim line design and extra light weight let the operator work continuously without fatigue.

FULLY ADJUSTABLE SPEEDS

Electronic speed control with DYNAMAX electronics ensure constant speed under full load for consistent and uniform surface finishing.

PLENTY OF TORQUE

Powerful, high efficiency motor delivers plenty of torque even at lower speeds for buffing and polishing with ease.

QUICK-STEP[™] STARTER KITS

Includes: 1 backing pad, 1 flap disc (grit 120), 9 BLENDEX discs (3 coarse, 3 medium, 2 fine, 1 super fine), 1 felt disc, high polish disc, 1 mini white paste and 1 mini blue paste.

07Q953 \$**99**

30A265 6265



BIG BUFF III



30A267 6265 KIT \$649

Includes: 1 BIG-BUFF III with standard equipment plus 1 carrying case, 1 2-in-1 disc 4 1/2", 1 BLENDEUX U Cup disc 4 1/2", 1 Quick-Step backing pad 4 1/2", 2 QUICK-STEP flap discs (grit 40 and 60), 3 BLENDEX discs (medium), 1 FX disc, 2 felt discs (1 regular and 1 high polish), 1 white and 1 blue polishing paste.

LINE MATE III



30A268 6268 \$**579**

30A269 6268 KIT \$**799**



Includes 1 LINE-MATE III with standard equipment plus 1 carrying case, 1 pneumatic drum, 6 cloth drum belts (2 of each grit 60, 80, and 120) 2 BLENDEX drum belts (coarse, medium), 1 Two-inone drum (4 1/2" x 4") and 1 BLENDEX drum (4 1/2" x 4" medium).

THE LINE FINISHING SPECIALIST

FIRST IN POWER AND ENDURANCE

High efficiency motor and gear drive combined with state of the art electronics give the Line-Mate III plenty of torque, even at lower speeds. With a 25% increase in power, the Line-Mate III is guaranteed to reduce your finishing times and costs.

FIRST IN CONTROL AND COMFORT

Fully integrated DIALSPEED control with DYNAMAX electronics ensure that spindle speeds are fully adjustable and remain constant under load for a consistent and unifrom finish. Skilled operators will be able to match any line ors finish with minimum effort.



SURFOX WELD CLEANING SYSTEMS



SURFOX[™] 103

The perfect unit for everyday use.

Industrial, self-contained weld cleaning system with integrated electrolyte tank and automatic pump dispensing. Manual or automatic/variable-speed pump cycling delivers the right amount of electrolyte continuously to the workpiece. Wand with on/off pump-cycling controls

SAFE- Surfox-T cleaning solution is laboratory certified to be safe and poses absolutely no health risk to operators. FAST - Cleaning and passivation of a typical TIG weld is done at a speed of 3 feet per minute.



#54D113 \$2699





- More flaps that are larger yield longer life
- Made with premium zirconium abrasive material which provides long-life and high stock removal
- Will not contaminate stainless steel
- Grind, blend and finish with one product
- Out performs competitive regular density flap discs
- Resists loading on aluminum unique in the industry

Ferrous and/or non-ferrous metals Stainless steel, high tensile steel, titanium **** CONTAMINANT FREE**



10% OFF WHEN YOU BUY BOX OF 10



4-1/2 x 7/8 ARBOR \$40/BOX 4-1/2 x 5/8-11 ARBOR \$50/BOX

"OUTRIGHT PURCHASE OF CYLINDER" PRICES

\$ 89
\$159
\$199
\$ 79
\$149
\$ 59
\$ 89
\$159



WWW.SJWELDING.COM





NEW AND IMPROVED WELDMARK REGULATORS & OUTFITS

- ZINC ALUMINUM HOUSING CAP, TWICE THE YIELD STRENGTH OF BRASS
 - FABRIC REINFORCED NEOPRENE DIAPRAGM
 - ERGONOMIC, EASY TO ADJUST, COLOR CODED KNOBS
 THAT IDENTIFY GAS
 - ROBUST STEM TYPE SEAT MECHANISM
 - DURABLE FORGED BRASS BODY
 - POWDER COATED BONNET WITH INCREASED STRENGTH
 - NOW INCLUDED IN ALL WELDMARK OUTFITS

\$ 89



HEAVY DUTY CUTMASTER DELUXE OUTFIT # 0384-0688 \$ 279 MEDIUM DUTY CUTMASTER

<u>DELUXE OUTFIT</u> <u># 0384-0672</u>

\$ **219**



\$**80**



0781-9210 FLOWGAUGE 0781-9212 FLOWMETER

\$ **90**





VICTOR PERFORMER CUTTING/HEATING OUTFIT # 0384-2045

\$ **269**



VICTOR EDGE PROFESSIONAL REGULATORS ESS3 SERIES MEDIUM DUTY: \$145

ESS4 SERIES HEAVY DUTY: \$199



VICTOR CONTENDER CUTTING/HEATING OUTFIT # 0384-2050

\$ **379**



** WHILE SUPPLIES LAST 6225F-510 - ACETYLENE 6225F-510P - FUEL GAS

\$ **299**



VICTOR ST2600FC CUTTER SELECT HEAVY DUTY CUTTING OUTFIT # 0384-2060

\$ **435**

HARRIS CUTTER PAC



WWW.SJWELDING.COM






PROPYLENE Compare the difference yourself.....

Why are Fabricators and Contractors Changing to PROPYLENE?

SAFER.. Reduced chance of flashbacks, more stable 50% Reduction in cost over Acetylene 50% Reduction in gas pressure vs Propane... less gas 75% less cylinder change outs.. (1 -63 lb Propylene vs 4 - 300 cu ft. Acetylene) QUALITY CUTS.... Less grinding, better joint fit-up HIGHER Vapor Pressure in colder temperatures FASTER Cutting Speeds....productivity improvement **Calculate**



CALL US TODAY TO SCHEDULE A DEMO

Calculate your cost of 300 cu.ft. Acetylene vs 63 lb PROPYLENE Gas

Acetylene Cost \$_____ per cylinder X 4 cylinders. = Total Acetylene cost \$ _____.

PROPYLENE Cost @ _____ per lb. X 63 lb cylinder = Total PROPYLENE Cost \$ _____.

Your Savings = \$





#HP08202S (8 CYLINDERS)	\$ 585	
#HP12302S (12 CYLINDERS)	\$ 619	
#HP16222S (16 CYLINDERS)	\$ 1,139	
#HP20322S (20 CYLINDERS)	\$ 1,149	
#HP24332S (24 CYLINDERS)	\$ 1,199	
ADD AN OSHA FIREWALL	\$ 199	
FREIGHT CHARGES APPLY		











APPROVED FIREWALLS





































in US

\$419

\$489

\$ 559

\$ **599**

\$ 6**3**9 \$899

FREIGHT CHARGES APPLY

INCLUDES ALL LABELING AS SHOWN

\$**75**

\$110

\$415

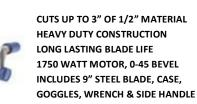
\$575





STEEL SAW 5





\$**299**

ME3500 MAG DRILL

STEEL SAW 2

STEEL SAW 1

PROPANE FUEL – HIGH PRESSURE CYLINDER CABINETS

AlAmerican Standard Manufacturing

#FH04202SS (4 CYLINDERS)

#FH06202MS (6 CYLINDERS)

#FH09302MS (9 CYLINDERS)

#FH08202LS (8 CYLINDERS)

#FH12302LS (12 CYLINDERS)

#FH16402LD (16 CYLINDERS)

810-6LB

820-10

de in USA

evolutio

401-14FW

552-16FW

7" STEEL CUTTING CIRCULAR SAW

CUTS UP TO 2" OF 1/4" MATERIAL HEAVY DUTY CONSTRUCTION LONG LASTING BLADE LIFE 1200 WATT MOTOR, 0-45 BEVEL INCLUDES 7" STEEL BLADE, CASE, **GOGGLES, WRENCH & SIDE HANDLE**

\$179

14" STEEL CUTTING SAW

CUTS UP TO 4-3/4" OF 1/4" MATERIAL HEAVY DUTY CONSTRUCTION LONG LASTING BLADE LIFE POWERFUL 2200 WATT, 1300 **RPM MOTOR -INCLUDES BLADE**

\$**385**




ME3500 MUSTANG

CUTS UP TO 2" DEPTH MATERIAL HEAVY DUTY CONSTRUCTION POWERFUL 12000 WATT MOTOR CUT DIAMETER 7-1/16" - 1-1/2" **** INCLUDES 6 PC CYCLONE ANNULAR CUTTER SET ****











SOLDERING/BRAZING OUTFITS



(ACETYLENE "SCREW-IN" FEATHER FLAME) \$125 #WM300101

(ACETYLENE "SNAP- IN" TURBO FLAME)

\$**169** #WM300205 (PROPANE/LP "SNAP-IN" TURBO FLAME)

> \$**175** #WM300304

\$ 29.95

POLARIZED SAFETY GLASSES





PROPANE TORCH

\$**75**

WB-100 INCLUDES BUIILT-IN PUSH-BUTTON STRIKER

WESTERN

ENTERPRISES

\$**95**



PROPANE CYLINDERS		
83		
0'		
95		
**CYLINDER ONLY		





94 W. FOREST GROVE RD. VINELAND, NJ 08360 856.691.9659

244 N. NEW RD PLEASANTVILLE, NJ 08232 609.641.5952

496 E. ROUTE 38 MAPLE SHADE, NJ, 08052 856.778.4440

POSTAGE